**MEC** Crystals

Seam Sealed Ceramic SMD Package (3.2 x 2.5 x 0.7mm)

(4 Pads)

### Features:

- Ultra thin, thickness 0.70mm
- Leadless type
- High precision characteristic covering up to high frequency range
- Designed for automatic mounting and reflow soldering
- Embossed taping specification
- The best choice for Bluetooth wireless communication sets, DSN, PDA and mobile phone
- RoHs Compliant (Pb Free)





Frequency Range	12.000MHz ~ 54.000MHz				
Frequency Tolerance at 25°C	±10ppm, ±30ppm or specify				
Frequency Stability over Operating Temperature Characteristic	±10ppm, ±30ppm or specify				
Operating Temperature Range	-10°C ~ +60°C -20°C ~ +70°C -40°C ~ +85°C				
Storage Temperature Range	-55°C ~ +125°C				
Shunt Capacitance (C <sub>0</sub> )	5.0 pF max				
Drive Level	10μW ~ 100μW				
Load Capacitance (C <sub>L</sub> )	Series, 16pF, 20pF, 30pF, 32pF or specify				
Aging at 25°C 1st year (max)	±3ppm / year				
Shock Resistance	Drop test of 3 times on 2mm stainless plate from 75cm height				

#### **Typical Frequencies, ESR & Operating Modes:**

Frequency	E.S.R. (ohm)	Mode		
12.000MHz ~ 23.999MHz	80 Max.	AT / Fundamental		
24.000MHz ~ 47.999MHz	60 Max.	AT / Fundamental		
48.000MHz ~ 54.000MHz	40 Max.	AT / Fundamental		

## Part Numbering System:

4U 16.000 F 16 X 10 30 ©

① Series

Prequency

Ex. 16.000

3 Mode of Vibration
Code Cut-Mode
F AT Fund

AT 3rd OT

3

On 4 Load Capacitance CL

Code Load
Capacitance

 Code
 Load Capacitance

 S
 Series

 16
 16pF

 20
 20pF

 30
 30pF

 32
 32pF

⑤ Operating Temperature

 Code
 Ranges

 A
 -10°C ~ +60°C

 B
 -20°C ~ +70°C

 X
 -40°C ~ +85°C

**6** Frequency Tolerance

 Code
 Tolerance

 10
 ± 10 ppm

 15
 ± 15 ppm

 20
 ± 20 ppm

 25
 ± 25 ppm

 30
 ± 30 ppm

 50
 ± 50 ppm

 or specify

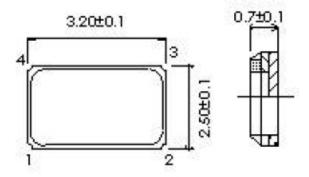
7 Frequency Stability

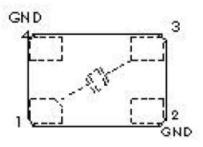
Code	Stability					
10	± 10 ppm					
15	± 15 ppm					
20	± 20 ppm					
25	± 25 ppm					
30 ± 30 ppm						
50	± 50 ppm					
or specify						

Seam Sealed Ceramic SMD Package (3.2 x 2.5 x 0.7mm) (4 Pads)



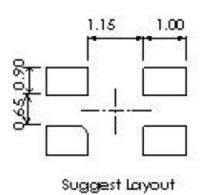
### **Dimension (mm):**



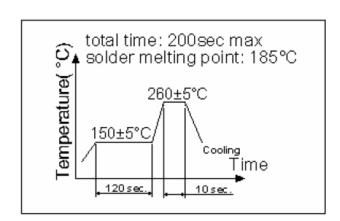


Internal View Connection.

Bottom View



### **Solder Reflow Diagram:**

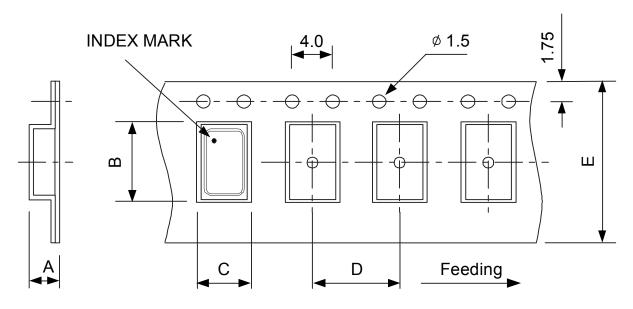


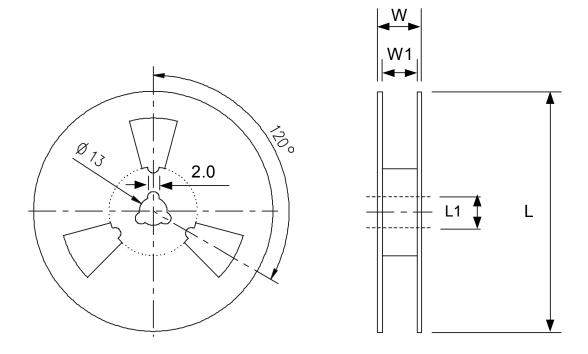
**MEC Crystals** 

Seam Sealed Ceramic SMD Package (3.2 x 2.5 x 0.7mm)

(4 Pads)







# **Dimensions (Units: mm):**

Size	Α	В	С	D	E	L	L1	W	W1	pcs/Reel
3225	1.40	3.4	4.0	4.0	8	178	13	11.5	8.0	3K